

2016 BACCALAUREATE GRADUATES SURVEY *The Class of 2014 Two Years After Graduation*



The 2016 Baccalaureate Graduates Survey Infographic Report: The Class of 2014 Two Years After Graduation has been prepared by BC Stats for the BC Student Outcomes Research Forum.

Publication date: January 2018

Introduction

The Baccalaureate Graduates Survey (BGS) is part of BC Student Outcomes, an ongoing research program that gathers information from former students for B.C.'s public post-secondary institutions and the Province of British Columbia. Since 1995, the BGS has been tracking baccalaureate graduates' outcomes, both two and five years post-graduation.

About the Report

This report presents a summary of the 2016 survey of 2014 baccalaureate graduates. In 2016, 19 public post-secondary institutions in British Columbia participated in the BGS—11 universities, 6 colleges, and 2 institutes. Ninety percent of respondents were from universities, and graduates from the three largest universities made up 66 percent of respondents overall.

There were a total of 23,642 graduates who were eligible and invited to participate in the survey. Of these, 10,669 graduates completed the survey for an overall response rate of 45 percent.¹

Baccalaureate programs were organized into 10 program areas based on Classification of Instructional Programs (CIP) codes.² Four of these program areas—Social Sciences, Humanities, Biological Science & Life Sciences, and Physical Sciences & Math—fall under Arts & Sciences. Graduates were most likely to have taken Social Sciences or Business & Management programs.

		Program areas
Program Areas	Respondents	Percentage of Respondents
Business & Management	1,685	16%
Education	657	6%
Engineering & Applied Sciences	1,279	12%
Health	1,112	10%
Human & Social Services	807	8%
Visual & Performing Arts	545	5%
Arts & Sciences:		
Social Sciences	2,442	23%
Humanities	911	9%
Biological Science & Life Sciences	864	8%
Physical Sciences & Math	367	3%
Total Graduate Respondents	10,669	100%

tage of Socia

Social Sciences was the most common program area.

Note:

1 There were 2,470 international students in the cohort (representing 10 percent of eligible graduates). Of these, 713 participated in the survey. Percentages in the report may not add to 100 due to rounding.

Contents

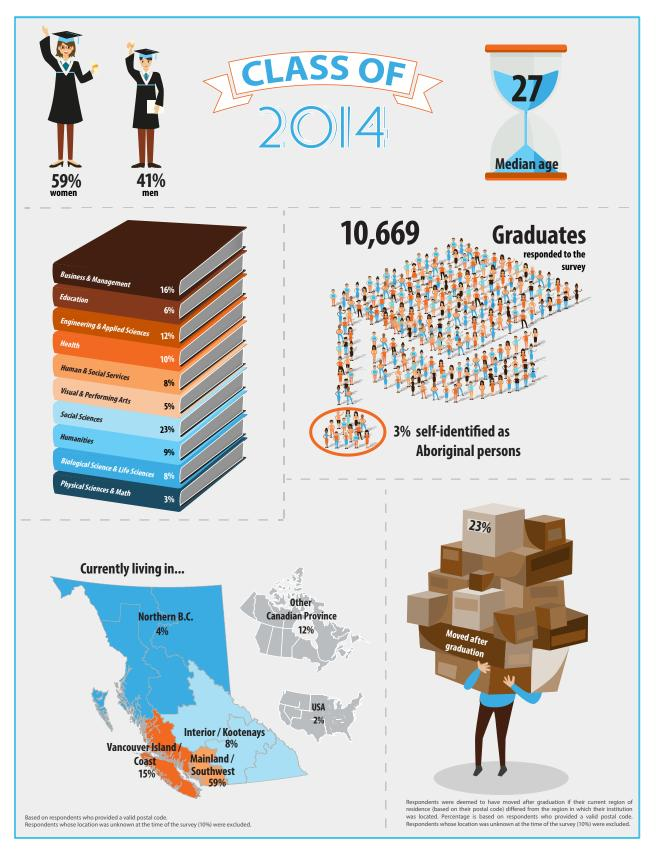
Who Are the 2014 Baccalaureate Graduates?4
What Did They Say About Their Education?6
What Are They Doing Now?8
About BC Student Outcomes11
Survey Methodology 11

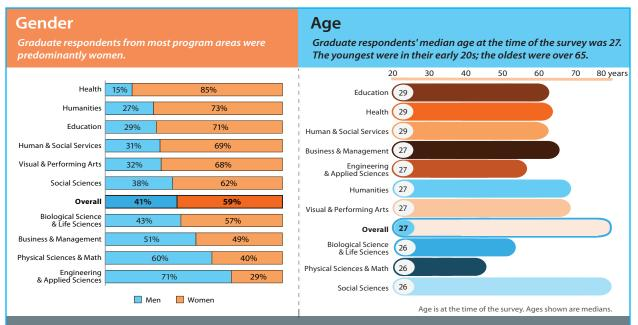
Click <u>here</u> to find out more about the BGS and see the 2-year out questionnaire.

For reports by discipline, visit the <u>BC Student Outcomes</u> <u>website</u>.

² The <u>Classification of Instructional Programs (CIP)</u> is a standard taxonomy used to describe educational programs. A standard method of grouping CIP codes into CIP clusters has been developed for use by the B.C. public post-secondary system. CIP 2011 was used for this report.

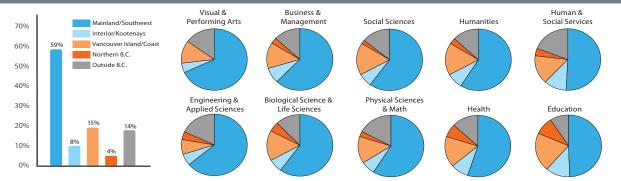
Who are the 2014 baccalaureate graduates?





Current Region of Residence

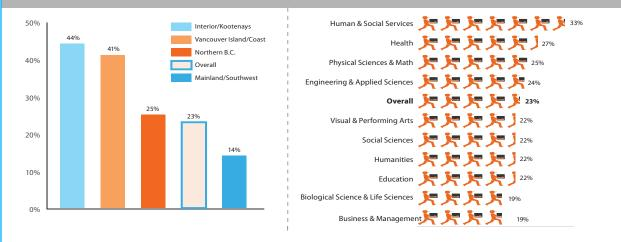
The Mainland/Southwest was a popular region of residence among graduate respondents.



Based on respondents who provided a valid postal code. Respondents whose location was unknown at the time of the survey (10%) were excluded.

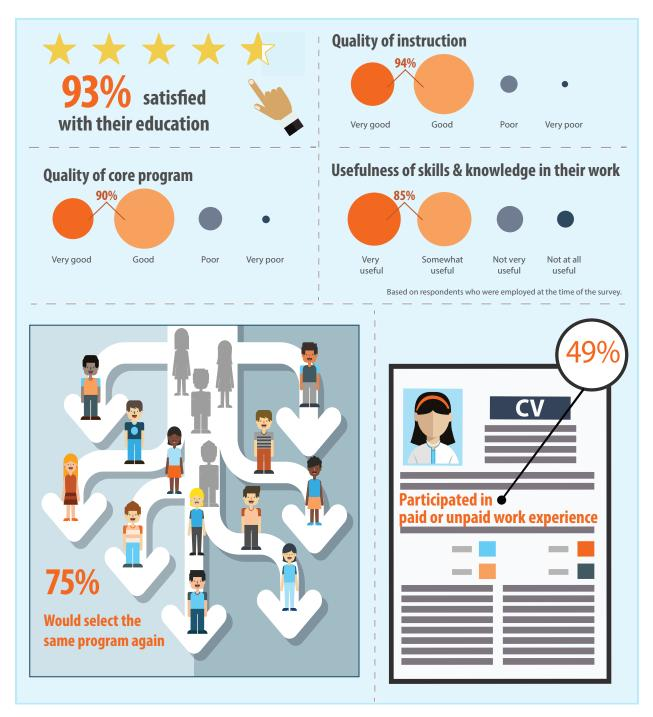
Moved After Graduation

Those who studied in the Interior/Kootenays or Vancouver Island/Coast regions were most likely to move after graduation, as were those from Human & Social Services programs.



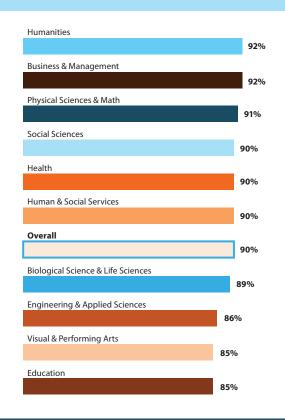
Respondents were deemed to have moved after graduation if their current region of residence (based on their postal code) differed from the region in which their institution was located. Percentages are based on respondents who provided a valid postal code. Respondents whose location was unknown at the time of the survey (10%) were excluded.

What did they say about their education?



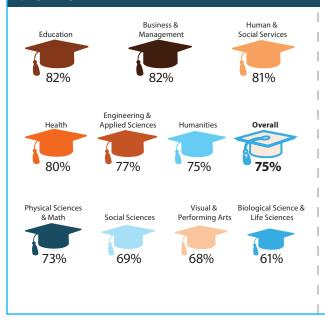
Quality of core program

In each program area, the majority said their core courses provided a comprehensive understanding of their field of study.



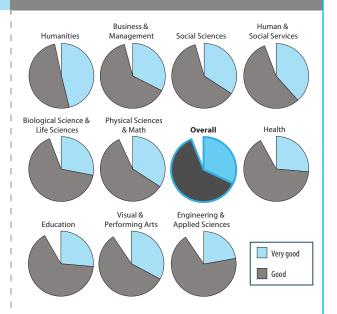
Would select same program

In a majority of program areas, at least three-quarters of graduate respondents said they would choose the same program again.



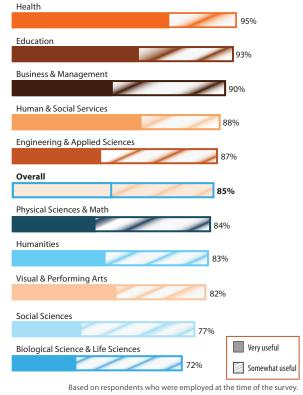
Quality of instruction

Across program areas, more than 9 out of 10 gave high ratings to the quality of course instruction.



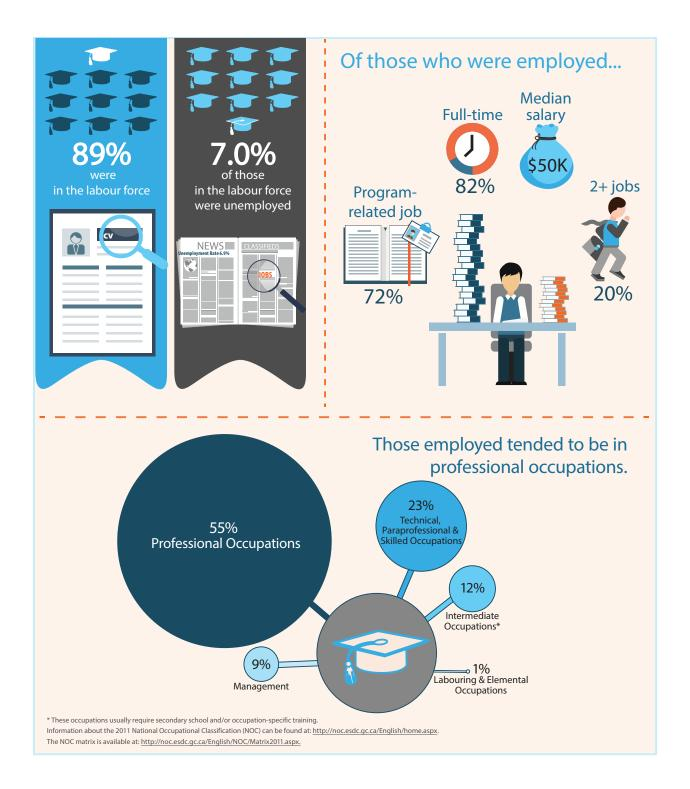
Usefulness of skills & knowledge in work

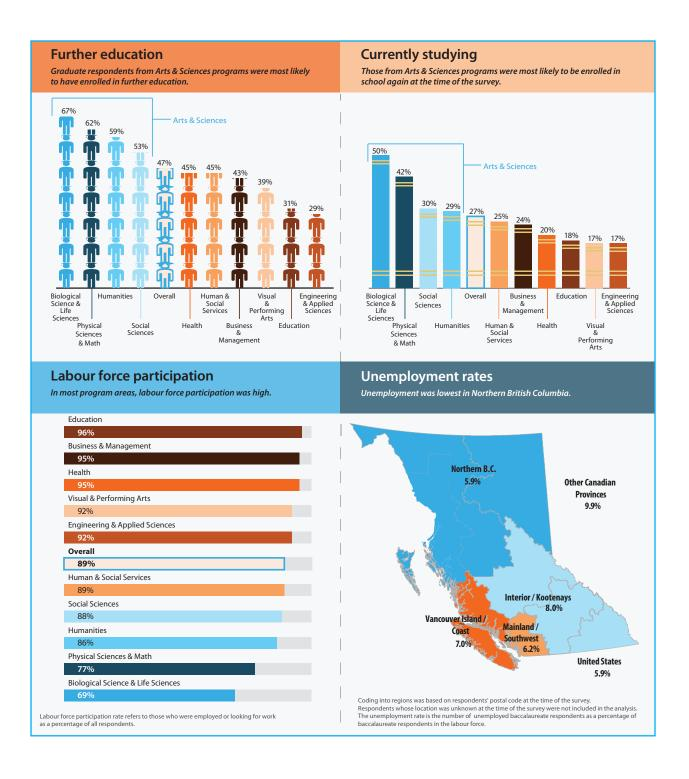
Those from Health programs were most likely to say that the skills and knowledge they acquired are useful in performing their jobs.

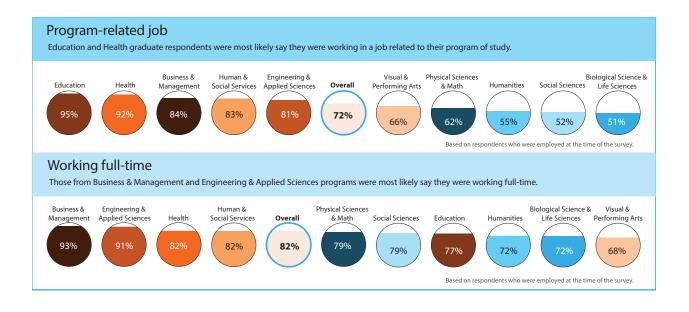


What are they doing now?

	47% went back to school	
		27% were in school at the time of the survey
Undergraduate degree Master's degree Doctoral degree Professional assocation certification Certificate or diploma below bachelor level Post graduate certificate or diploma Other education	26% 2 4% 1 17% 2 13% 2	What type of further education did they take?
T	Based on respondents who reported pursui	ing further education after graduating with their baccalaureate in 2014.







About BC Student Outcomes

The annual Baccalaureate Graduates Survey (BGS) is one of the BC Student Outcomes surveys that collects information from former post-secondary students. Those who respond are asked to evaluate their educational experiences and to talk about their employment and further education. For more information, see the <u>BC Student Outcomes website</u>.

Methodology

Click <u>here</u> for a description of the survey methodology employed for the Baccalaureate Graduates Survey.



BRITISH
COLUMBIAGo to the <u>BC Student Outcomes</u> website for more information
on the <u>Baccalaureate Graduates Survey</u>.